

# Agenda





# Corporate profile



Strengths and growth strategy



Financial overview

# The Corporate Profile



### Ramky snapshot

- Ramky Infrastructure Limited ("Ramky" or the "Company"), is an integrated construction and infrastructure development and management company with a multinational presence
- Ramky operates in three principal business modes:
  - Construction business
  - Developer business which is operated through 17 Subsidiaries and 4 Associates
  - International business which is operated through 100% wholly owned subsidiary
- Ramky is promoted by first generation promoters, Alla Ayodhya Rami Reddy and Y. R. Nagaraja, and managed by professional board and experienced professionals team.
- Addition of Order Book for the 9 months ended December 31st, 2012 was INR 9542m
- Track record of robust growth attained by a diversified portfolio of projects:

(INRm)	FY 2008	FY 2011	FY 2012	CAGR*	9M FY 2013
Order book	36887	109988	137029	39%	125272
Revenue	10292	27305	30943	32%	20939
EBITDA	1039	2999	3602	36%	2341
Net income	516	1574	1437	29%	542

Note: Above mentioned financials are for Ramky standalone \* CAGR between 2008 March 31st - 2012 Mar 31st



A Proven track record across construction and developer business

### **The Construction Business Profile**

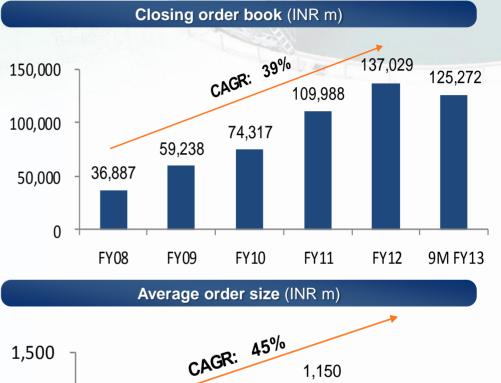




distribution lines

substations, feeder lines and High & low tension

Value of projects in hand: INR 6372 m



925

FY10

719

FY09

Revenue visibility is driven by a robust order book growth in the construction business

500

0

213

**FY08** 

**Power** 

FY11

9M FY13

950

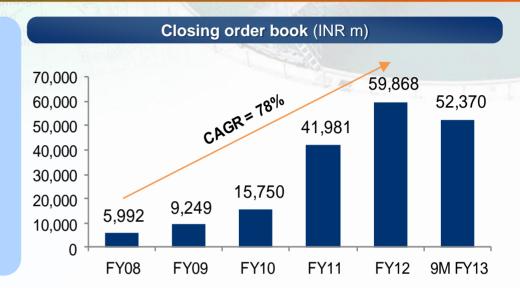
FY12

# **Detailed Construction Business Profile** (continued)



Roads & Bridges

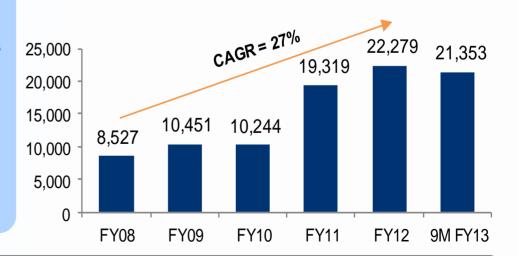
- Qualified to execute expressways, highways, bridges, flyovers and dedicated service corridors
- Maximize efficiency through seamless synchronization of supply chain, logistics, operation and execution functions
- Leverage expertise in developer business
- Aim for completion prior to target dates through:
  - Control over supply chain (e.g. Quarries)
  - Technology to improve supply chain and reduce pilferages
  - In house control over bituminous mix
- Strategy remains to focus on challenging terrains



**Buildings** 

- Focus remains on construction of large institutional buildings
- Inbuilt processes to attain synergies across various verticals and rely on a pool of qualified subcontractors for efficient execution
- Core competency remains focusing on efficient planning
- Strategy is to mechanize processes where specialized manpower is required, thereby, improving operating margins

### Closing order book (INR m)



Construction business is spearheaded by Roads with significant contributions from other segments

# **Detailed Construction Business Profile** (continued)

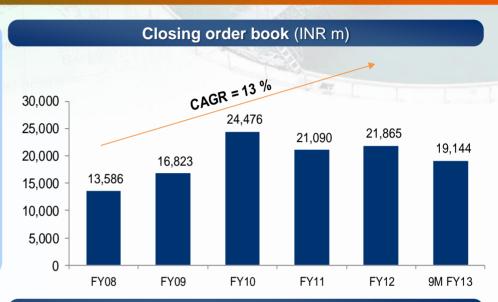


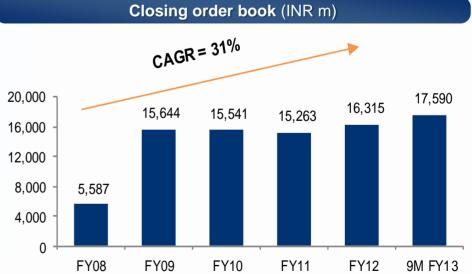
Water & Waste Water

- Core competency and area of continued focus going forward
- Undertake projects on both composite and several basis with scope including, design, engineering, construction, operation & maintenance solutions to manage projects from generation, T&D, Treatment, eventual storage & disposal
- Highly specialized internal design team equipped with tacit processes and know how gained through experience
- Qualified to build larger Treatment Plants of sizes up to 300 MLD
- Strategy going forward is to retain leadership by continuous investment in technology



- Perceived by clients as a total irrigation solution provider, including, lift irrigation, barrages and cross drainage work
- Efficient design and execution team
- Mitigate risks in the vertical by only retaining core activities of design and supervision while subcontracting all other areas
- Focus on geographic expansion outside Andhra Pradesh into states such as Gujarat, Madhya Pradesh and Karnataka
- Qualified to bid for larger projects
- Strategy is to leverage government incentives for the sector





Additionally, Ramky continues to build on momentum gained in other verticals such as Power & Industrial

# **Developer Business Profile**



	Name of subsidiary (Ramky's interest)	Project cost / estimated project cost in INR m	Completion date / Scheduled completion date		Description
	Ramky Elsamex Hyderabad Ring Road Limited (74%)	3,994	Completed	•	Operate and maintain a 12.63km eight lane expressway as Outer Ring Road to Hyderabad City in the state of Andhra Pradesh on BOT basis
	Gwalior Bypass Project Limited (51%)	3,321	Process of getting Final COD	٠	Under Completion Stage
	NAM Expressway Limited (50%)	17,605	July 2013	•	Developing the 212.50km Narketpalli-Addanki-Medarametla in Andhra Pradesh on build operate and transfer (BOT ) basis
	Jorbat Shilong Expressway Limited (50%)	8,240	Jan 2014	٠	Design, engineering, construction, operation and maintenance of the 61.85km 4 lane road in Jorbat-Shillong
	Srinagar Banihal Expressway Ltd. (74%)	16,000	June 2014	-	Rehabilitation, strengthening and converting to 4 lanes of the 67.76km section of NH-1A from Srinagar to Banihal in Jammu and Kashmir
Transportation "Challenging terrain"	Sehore Kosmi Tollways Limited (100%)	962	March 2014	٠	Strengthening, widenening ,maintaining and operating of Sehore-Icchapur-Koshmi Road on BOT (Toll + Annuity)
	Hospet Chitradurga Tollways Limited (100%)	11,028	30 months from date of commencement	•	Four laning of Hospet - Chitradurga section NH 13 from Km 290.000 to Km 418.600 (Approx 120.03 Km) in state of Karnataka on Design, Build, Finance, Operate and Transfer (DBFOT) basis on Toll
	Agra Etawah Tollways Limited (100%)	16,845	30 months from date of commencement	•	Six laning of Agra- Etawah bypass section of NH 2 from Km 199.660 to Km 323.525 under NHDP Phase -V in the state of Uttar Pradesh on Design, Build, Finance, Operate and Transfer (DBFOT) basis on Toll
	Jabalpur Patan Shahpur Tollways Limited (100%)	872	24 months from date of commencement	-	Augment the existing road from Km 8/4 of SH-15 at Y junction with SH-37 to 31/8 and from Km 19/2 of SH-22A to 3/10 (near Shahpura village) (approximately 38.750 km) on the section of SH-15 & SH-22A in the State of Madhya Pradesh by Two laning on Design, Build, Finance, Operate and Transfer (DBFOT) on Toll plus Annuity Basis
Transport Terminal	MDDA Ramky IS Bus Terminal Limited (100%)	131 (Phase 1) 319 (Phase 2)	Completed		Operate the bus terminal to be built for the first time on a BOT basis in India Revenue earned from terminal fees, shop rental, advertising, and accommodation charges
					6

# **Developer Business Profile (Contd...)**



	Name of subsidiary (Ramky's interest)	Project cost / estimated project cost in INR m	Completion date / Scheduled completion date	Description
	Ramky Pharma City (India) Limited (51%)	5,205	Completed	■Project under operational stage.
	Ramky Multi Product industrial Park, Chottupal (100%)	6,830	2016	Acquisition of land is in progress 1064 acres acquired already and the remaining is in progress
Industrial Parks "Focus on polluting	Ramky Herbal and Medicinal Park (Chhattisgarh) Limited (100%)	964	Oct-14	CSIDC has requested Ramky to execute both Herbal and Food parks together at one location in an alternate land for which Ramky has agreed.
industries"	Ramky Food Park (Chhattisgarh) Limited (100%)	875	Oct-14	Physical possession of 1st phase of 250 acres of land by CSIDC is expected soon
	Naya Raipur Gems and Jewellery SEZ Limited (100%)	1,834	Oct-14	■Physical possession of land by CSIDC is expected soon
	Ramky Food Park (Karnataka) Limited (74%)	330	Mar-21*	■The Project Development & Implementation Agreement executed on 16th March 2011
	Ramky MIDC Agro Processing Park Limited (100%)	468	Aug-13	In the process of taking over lands and start the process of planning & development.
	Ramky Towers Limited (51%)	4,000	Apr-13	Developing an integrated residential and commercial project on 17.10 acres in Gachibowli, Hyderabad (1,478,470 sq. ft. saleable area)
Integrated	Ramky Enclave Limited (89.01%)	2,164	Mar-13	Developing an integrated housing project on 32.69 acres of land (946,210 saleable area)
Townships "Walk to work"	Ramky Integrated Township Limited (29.19%)	34,244	72 months from satisfaction of conditions precedents	Developing an integrated township on 574.60 acres in Ranga Reddy District, Andhra Pradesh (estimated 14.0m sq. ft. saleable area)

Niche area of expertise remains Industrial Parks whilst Roads are expected to drive growth

# **Net Worth Details of Key Subsidiaries**



S. No.	Company	Net Worth (INR m) 31 <sup>st</sup> December 2012
1	MDDA Ramky IS Bus Terminal Ltd	108.77
2	Gwalior Bypass Project Ltd	831.30
3	Ramky Elsamex Hyderabad Ring Road Ltd	427.66
4	Srinagar Banihal Expressway Ltd.	3.50
5	Sehore Kosmi Tollways Limited	119.58
6	Hospet Chatradurga Tollways Limited	168.25
7	Agra Etawah Tollways Limited	(0.57)
8	N.A.M. Expressway Limited	2337.85
9	Jorabat Shillong Expressway Limited	408.62
10	Jabalpur Patan Shahpura Tollways Limited	0.45
11	Ramky Towers Ltd	359.76
12	Ramky Enclave Ltd	191.30
13	Ramky Pharmacity (India) Ltd	1440.54
14	Ramky Herbal & Medicinal Park (Chattisgarh) Ltd	14.24
15	Ramky Food Park (Chattisgarh) Ltd	12.14
16	Naya Raipur Gems & Jewellery SEZ Ltd	32.27
17	Ramky MIDC Agro Processing Park Ltd.	65.61
18	Ramky Multiproduct Industrial Park Ltd.	560.19
19	Ramky Food park (Karnataka) Ltd.	0.47
20	Ramky Engineering and Consulting Services (FZC)	1480.72
21	Frank Lloyd Tech Management Services Limited	(0.30)

# Detailed Developer Business Profile (continued)



### **Industrial Parks**

- Focus remains on industrial parks for polluting industries
- Ramky specialises in providing state-of-the-art civil infrastructure and industry specific waste handling facilities

### **Case study: Ramky Pharma City**

- Ramky Pharma City is an integrated industrial park spread over 2,143 acres in Parwada, Andhra Pradesh
- Initial area: 2,143 acres
  - SEZ: 611 acres (431 acres saleable)
  - Non-SEZ: 1,532 acres (999 acres saleable)
- Fully developed and operational with 1,138 acres sold
- Waste handling facilities include, ETP, CETP, MEE, WTP, outfall, incineration and landfill
- Civil infrastructure like training facilities, convention facilities, labs, administrative facilities, roads, security, banking facilities and catering facilities present on site

#### Clients

Smilax Laboratories Ltd.	Glochem Industries Ltd	Vasudha Pharma Chem.
Stilbene BioPharma	Minerva Flavours & Fragrances	Aurobindo Pharma
Emmennar Bitotech	Pharma zell Pvt Ltd	Hospira Healthcare India Pvt. Ltd.
Wyjayanthi Drugs	EISAI Pharma Tech & Manufacturing Product Ltd	Alkali Metails Ltd.
Glandpharma	Matrix (SEZ)	SNF India

#### Roads

- Focus remains on roads with technically challenging projects in difficult terrain
- Revenue certain mode:
  - Annuity projects preferred
  - Alternatively, conservative toll assumptions
- Earned bonus for early completion

### Case study: Hyderabad Ring Road

- Design, construction, operation and maintenance of 8 lane expressway under phase IIA of outer ring road project in Hyderabad
- Stretching over a length of 12.63 km between Tukkaguda and Shamshabad was completed by November 2009, 6 months ahead of scheduled completion
- Revenue model:
  - Fixed semi-annuities on a BOT basis
  - Semi- annuities of INR315.0m for a period of 12.5 years
- Execution efficiency demonstrated by:
  - Control over aggregates through rights on quarries
  - Control over pilferage and logistics through global fencing technology on vehicles
  - Control over core actively by investing in bitumen mixers and layers
  - Subcontracting non-core activities through productivity oriented contracts

Synergistic business model between core construction activities and development business

# Agenda







Strengths and growth strategy



Financial overview

# **Key Business Strengths**





# 1

# **Execution Efficiency**



- Two reasons mainly contributed to increase in margins
  - Economies of scale
    - Well established processes for execution

### Man power

- 2,507 full-time employees of which 52% are engineers (as of 31<sup>st</sup> December 2012)
- Executing effective planning and tie-ups with institutes
- Hire only supervisory level and above
- Subcontract low end activity

### **Machinery**

- Maintain a lean asset size
- Procure only core and scarce equipment
- Prefer hiring non-core equipment machinery

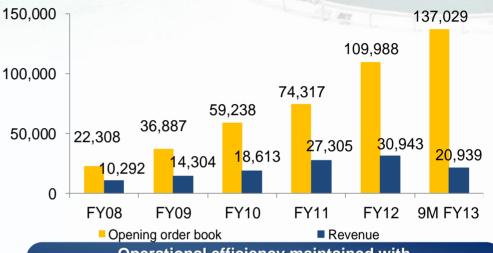
### **Materials**

- Index pegged pass through contracts
- Create pre-bid tie ups for key commodities
- Build long term vendor relationships for effective procurement

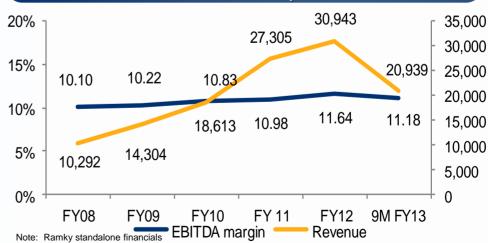
### Money

- Continued access to debt
- Limited dilution of stock and improved access to capital markets
- Capital to support future growth

### Execution keeping pace with order book (INR m)



# Operational efficiency maintained with increase in scale of operations

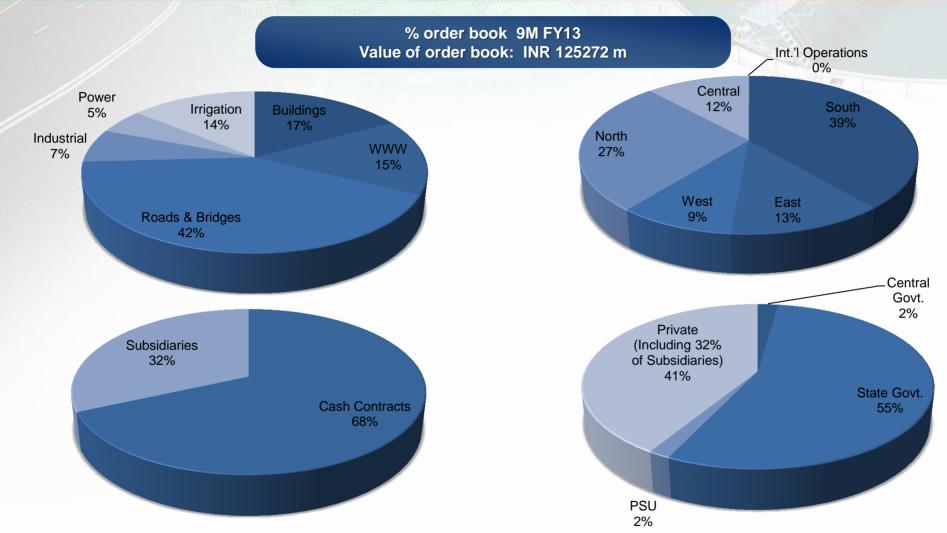


Superior in-house design capabilities remains a key distinguisher in executing complex projects

# 2

### **Diversified Focus – Order Book**





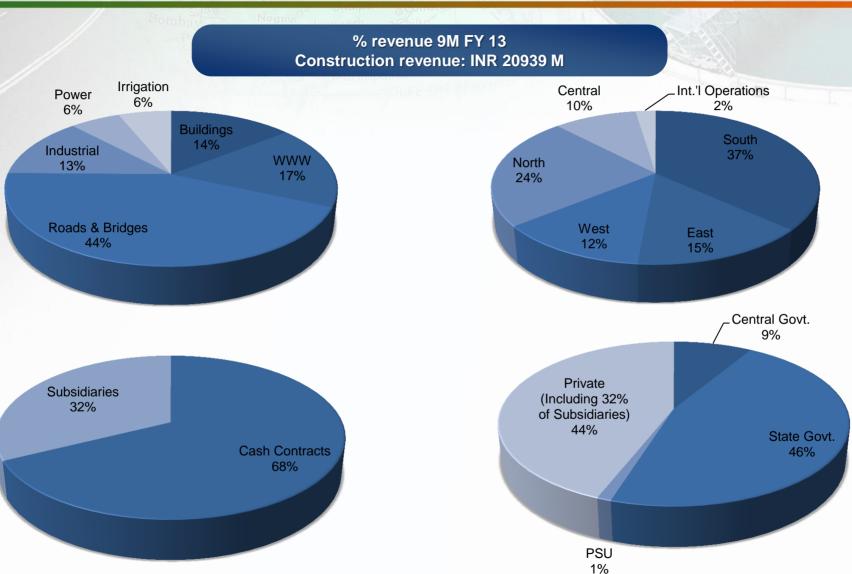
Note: Order book as of 31st December. 2012 [Standalone incl. of WIP]

Ramky's pan-India presence increases diversification and positions us uniquely amongst competitors

No single sector has significant share of order book

### **Diversified Focus – Revenue**





Note: Revenue as of 31st December, 2012 [Standalone excl. of WIP]

No single sector has significant share of FY2013 revenue

# **Sectorial Wise New Orders - Since 2008**

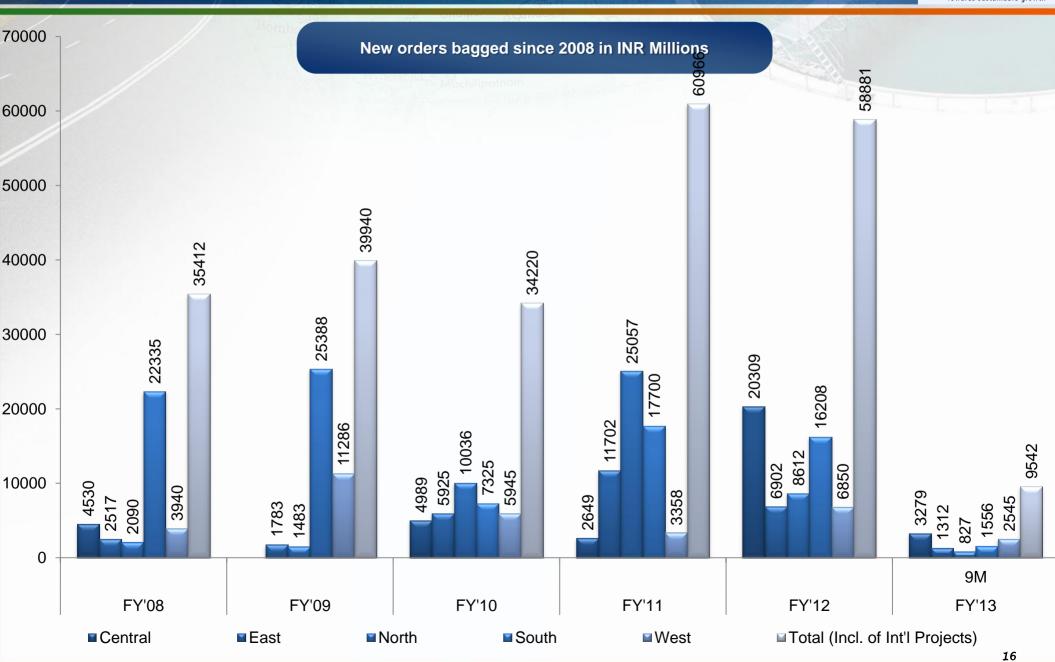




# 5

# **Geography Wise New Orders – Since 2008**



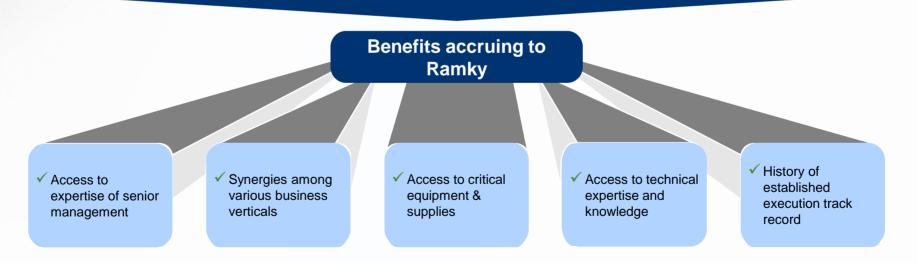


# 6 Benefits Of Parentage





- Ramky is the flagship company of Ramky Group
- Ramky Group is a multidisciplinary organization focused in the areas of Civil, Environmental & Waste Management infrastructure with specific emphasis on 'Public Private Partnership' projects
- Operational since 1994 with over 19 years of experience across the infrastructure sector
- Ramky Group has a presence in more than 55 locations in India in addition to branch offices at Saudi Arabia, UAE and Singapore
- Operates through 4 Group Companies namely: Ramky Infrastructure Limited, Ramky Enviro Engineers Ltd, Ramky Estates and Farms Ltd and Ramky Finance & Investment Pvt. Ltd.
- Each Group Company has an independent and professional management team in place



Ramky remains the flagship company of Ramky Group which is evolving into a leading Infrastructure conglomerate in India



# Independent Board & Experienced Management Team



### **Ramky Board of Directors**



Alla Ayodhya Rami Reddy Chairman, Ramky Group

- 28 years of experience in the field of environmental services, civil works, biomedical waste and hazardous waste management
- Worked for various water, waste water and engineering projects, notably with Gannon Dunkerly & Co., Reliance Industries Limited
- Bachelor's degree in civil engineering from Karnataka University and a master's degree in civil engineering from Osmania University
- Accredited with best "Engineer of Year Award" in 2005 by Govt. of Andhra Pradesh & Institute of Engineers (India)
- Accredited with best "Infra Person of the Year Award" in 2011 by EPC World.
- Accredited with the best "Industry Doyen" in 2012 by Construction Industry Development Council Vishwakarama Awards.

Y. R. Nagaraja

Managing Director

Rajiv Maliwal Non-Executive Director SAPE Nominee

**Dr. A. Hingorani**Non-Executive Director
Tara India Fund Nominee

Murahari Reddy
Independent Director

Dr. A. G. Ravindranath Reddy Independent Director

Kamlesh .S Vikamsey Independent Director

Independent Director

R.S.Reddy

V H Kumar
Independent Director

### Ramky Management Team



Y. R. Nagaraja Managing Director, Ramky

- 27 Years of experience in allied fields
- Positions held with the Public Works Department of the State of Karnataka, Mandanlal Steels Limited and Navega Engineers Private Limited
- Bachelor's degree in civil engineering from Karnataka University

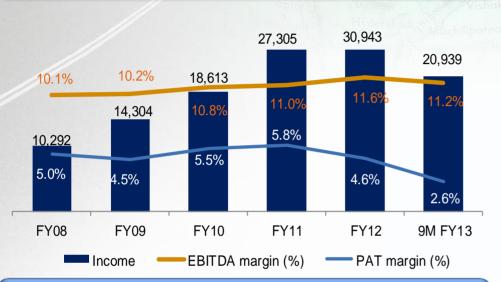
CEO	СБО	Head – Commercial	Head – HR & Admin	Head – Secretarial	Head – Transportation	Head - Projects
Shuvendu S. Mohanty 35 yrs. of experience	R. S. Garg	P. K. Jain	Sreenivasan C	Phani Bhushan	Ravi Prakash	A. F. Battiwala
	30 yrs. Of experience	29 yrs. of experience	32 yrs. of experience	8 yrs. of experience	22 yrs. of experience	27 yrs. of experience

A well balanced board with a professional management team across all business segments ensures transparency and efficiency in decision making

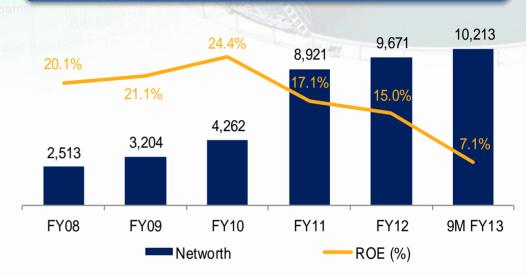
# **Strong Financial Profile**



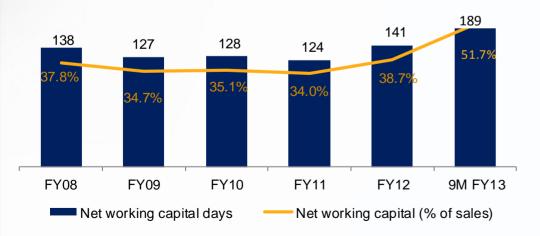




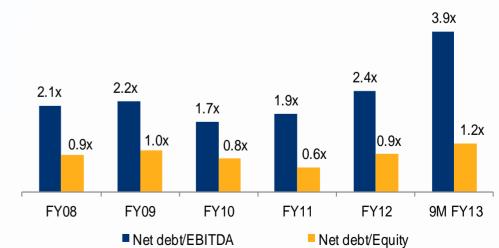
### Networth (INRm) & ROE



### Working Capital ratios (INR m)



### Leverage ratios



Note: All financials are for Ramky standalone

Aggressive growth has been achieved whilst improving margins and maintaining a conservative balance sheet

# **Growth Strategy**



### **Construction business**

Continue to focus on Water and Waste Water projects and through leadership in technology and design

Leverage our execution capabilities and move into larger and more complex projects

Closely track and benefit from sectors with Government priority such as transportation and power

Improve productivity through economies of scale

Compete through optimum pricing and efficient execution

### **Developer business**

Continue to build on the expertise gained in polluting industries parks

Leverage on Water and Waste Water construction business once government opens sector

Power and other highly complex verticals (synergistic)

'Public Private Partnerships' will be the focus model

Undertake projects with visibility on returns

Ramky has benefitted from a "first-movers" advantage in several verticals and continuing to innovate remains the Company's core strategic focus going forward

# **Key Investment Highlights**



## Infrastructure sector Large addressable opportunity

### Construction expenditure is expected to approximately double to INR 18,443 bn during 2011-12 to 2015-16 period versus INR 9,458 bn during the 2006-07 to 2010-11 period

# ■ Between FY2012 and FY2016, government spending on roads alone is targeted at INR6,882bn with increased focus on timely completion

#### **Business model**

Scalable with proven execution capabilities

- Ramky's strategically positioned to realize opportunities in the sector with presence in both construction and development businesses
- Completed 115 Water and Waste Water projects, 90 Building Construction projects, 16 Irrigation projects, 30 Transportation projects, 34 Industrial projects and 1 Electrical projects since a decade.

### **Diversification**

Sectoral & geographical presence

- Evolved from a consultant to a EPC player and finally a infrastructure developer
  - Ramky continues to build on core competencies
- Reduces the risk of dependence on any one sector or project and helps in participating in projects across the country

### Visibility of earnings

Revenue driven by strong order book

- Order book of INR 125272 m as of December 31st, 2012 provides high revenue visibility
- Proven execution capabilities with planning and execution expertise, ensuring order completion within the estimated budget and on time.
- For the period ended December 31st, 2012 the company had a order to sales ratio of 5.98x

### **Parental leverage**

Experienced management and marquee investors

- Synergistic model leveraging on core construction activities and expertise gained in other Ramky Group companies to culminate in a efficient development business
- Highly experienced professional management team with proven capabilities
- Delivered returns to marquee investors including IL&FS (Tara Fund III), International Finance Corporation & SAPE

# Agenda









# **Key Financials – P&L**



Standalone f	financials	Negpur <sup>2</sup> Jungga	ch penilla			
INR (Millions)	FY 08	FY 09	FY 10	FY 11	FY 12	9M FY 13
Revenue **	10292	14304	18613	27305	30,943	20939
Growth rate	44.73%	38.98%	30.12%	46.70%	13.32%	9.38%
EBITDA	1039	1462	2016	2999	3602	2341
EBITDA margin	10.10%	10.22%	10.83%	10.98%	11.64%	11.18%
PBT	702	835	1285	2122	2134	821
PBT margin	6.82%	5.84%	6.90%	7.77%	6.90%	3.92%
PAT	516	645	1027	1574	1437	542
PAT margin	5.01%	4.51%	5.52%	5.76%	4.64%	2.59%
Consolidate	d financia	ls				
INR (Millions)	FY 08	FY 09	FY 10	FY 11	FY 12	9M FY 13
Revenue **	11164	15560	21631	31470	39340	26582
Growth rate	51.19%	39.38%	39.02%	45.49%	25.01%	5.71%
EBITDA	1235	2106	3103	4593	6291	4345
EBITDA margin	11.06%	13.53%	14.35%	14.59%	15.99%	16.34%
PBT	868	1301	1902	2960	3474	1619
PBT margin	7.78%	8.36%	8.79%	9.41%	8.83%	6.09%
PAT	522	833	1288	2061	2441	1099
PAT margin	4.68%	5.35%	5.95%	6.55%	6.20%	4.13%

<sup>•</sup>Note: All financials are for Ramky restated
•\*\*: Revenue figures are excluding WIP

# **Key Financials – Balance Sheet**



Particulars		Prince	Stand	alone	Berhandu	nam Mari			Consc	olidated		
INR (Millions)	FY08	FY09	FY10	FY11	FY12**	9M FY13	FY08	FY09	FY10	FY11	FY12	9M FY13
Net worth	2513	3204	4262	8921	9671	10213	2553	4261	5549	10647	12582	14774
Minority Interest							665	867	1480	1716	1875	2064
EPS	10.26	13.04	20.79	29.57	25.12	9.47	10.58	16.86	26.07	38.73	42.67	19.21
Long terms Debt	2644	3899	4739	6757	9570	12551	3190	7043	10110	12330	19659	26880
D/E	1.02	1.2	1.11	0.76	0.99	1.23	1.25	1.65	1.82	1.16	1.56	1.82
Fixed Assets	688	1365	1386	3653	4350	4352	1546	2740	2822	6595	10198	12525
F.A. / Revenue*	7%	10%	7%	13%	14%	16%	14%	18%	13%	21%	26%	35%
Investments	606	792	1078	2750	3685	4055	1	976	976	875	907	1036
Net Working Capital	4267	5211	7008	9884	11362	14400	3532	6721	10381	18244	12605	17896
W.C days	138	127	128	124	141	189	115	157	175	211	117	185
Sundry debtors	4479	5648	5744	10614	11638	10681	3780	4423	5020	10114	11669	11779
Debtors Days	159	144	113	142	137	140	124	104	85	117	108	122
Cash	495	619	1384	999	748	481	700	815	1678	2293	1216	780
Net Debt	2149	3280	3355	5758	8822	12070	2531	6256	8441	10037	18443	26100
Net Debt/Equity	0.86	1.02	0.79	0.65	0.91	1.18	0.99	1.47	1.52	0.94	1.47	1.77

FA/Revenue is annualized

 <sup>\*\*</sup>Regrouping done where ever required

# **Share Holding Pattern**



### **Our investors**

Share Holding pattern as on 31st December 2012									
Category	# of shares	%							
Promoter group(A)	38,756,152	67.76							
Institutions(B)									
Mutual Funds/UTI	2,102,412								
Financial Institutions/Banks	635,363								
FIIs	403,871								
Venture Capital Funds	289,356								
Sub total(B)	3,431,002	6.00							
Non-Institution (C)	15,010,637	26.24							
Total public holding(B+C)	18,441,639	32.24							
Total Shares(A+B+C)	57,197,791	100.00							



















# Thank you!